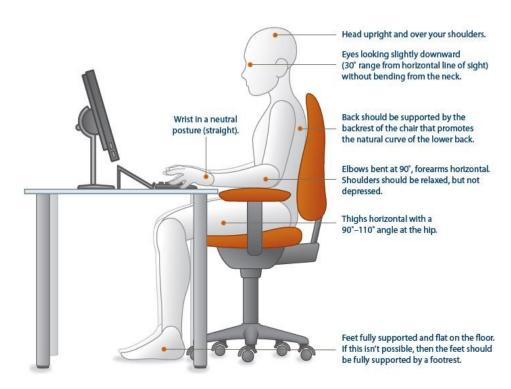
SEVENTH-DAY ADVENTIST CHURCH (DIVISION SERVICES) LIMITED

Workstation Ergonomics Self-Assessment Form

The Workstation Ergonomics Self-Assessment is best undertaken by two people e.g. with your manager or Senior Safety Advisor. Work through each item and adjust your workstation to meet the recommended posture. If you answer "No" to any question, discuss this with your manager to review and implement the suggested actions.

Persons Completing Assessment	Date of Assessment:
Name:	Position:
Assisted by:	Position:

Item	The Office Chair	Yes/ No/ N/A	Suggested Actions	Comments/Actions Implemented
1	Can the height, seat and back of the chair be adjusted to achieve the posture outlined below?		Obtain a fully adjustable chair	
2	Are your feet fully supported by the floor when you are seated?		Lower the chair Use a footrest	
3	Does your chair provide support for your lower back?		Adjust chair backObtain proper chairObtain lumbar roll	
4	When your back is supported, are you able to sit without feeling pressure from the chair seat on the back of your knees?		Adjust seat panAdd a back support	
5	Do your armrests allow you to get close to your workstation?		Adjust armrests Remove armrests	

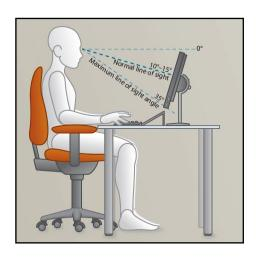


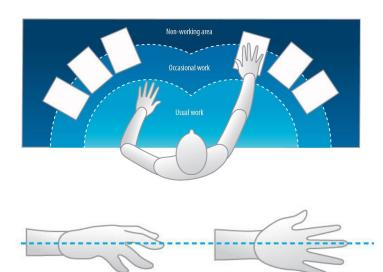
Version: Date Approved:

1

Approved By:

Item	Keyboard and Mouse	Yes/ No/ N/A	Suggested Actions	Comments/Actions Implemented
6	Is your keyboard, mouse and work surface at your elbow height?		Raise / lower workstationRaise or lower keyboardRaise or lower chair	
7	Is the keyboard close to the front edge of the desk allowing space for the wrist to rest on the desk surface?		Move keyboard to correct position	
8	When using your keyboard and mouse, are your wrists straight and your upper arms relaxed? The keyboard should be flat and not propped up on keyboard legs as an angled keyboard may place the wrist in an awkward posture when keying.		Re-check chair, raise or lower as needed Check posture Check keyboard and mouse height	
9	Is your mouse at the same level and as close as possible to your keyboard?		Move mouse closer to keyboard	
10	Is the mouse comfortable to use?		Rest your dominant hand by using the mouse with your non-dominant hand for brief periods (mouse buttons can be changed within the computer control panel) Investigate alternate mouse options	





Neutral wrist posture

Item	Work Surface	Yes/ No/ N/A	Suggested Actions	Comments/Actions Implemented
11	Is your monitor positioned directly in front of you?		Reposition monitor	
12	Is your monitor positioned at least an arm's length away? Note: the monitor's location is dependent on the size of the monitor, the font, screen resolution and the individual user e.g. vision/use of bifocal spectacles etc.		Reposition monitor	
13	Is your monitor height slightly below eye level?		Add or remove monitor stand Adjust monitor height	
14	Is your monitor and work surface free from glare?		Windows at side of monitorAdjust overhead lightingCover windowsObtain antiglare screen	
15	Do you have appropriate light for reading or writing documents?		Obtain desk lamp Place on left if right- handed Place on right if left handed	
16	Are frequently used items located within the usual work area and items which are only used occasionally in the occasional work area?		Rearrange workstation	

Item	Breaks	Yes/ No/ N/A	Suggested Actions	Comments/Actions Implemented
17	Do you take postural breaks every 30 minutes? E.g. standing, walking to printer / fax etc.?		Set reminders to take breaks	
18	Do you take regular eye breaks from looking at your monitor?		Refocus on picture on wall every 30 minutes	

Item	Accessories	Yes/ No/ N/A	Suggested Actions	Comments/Actions Implemented
19	Is there sufficient room for reading and writing tasks if required?		When reading or writing, lower chair to bring eyes closer to the desk surface and improve posture	
20	Is there a document holder either beside the screen or between the screen and keyboard if required?		Obtain document holder	
21	Are you using a headset or speakerphone if you are writing or keying while talking on the phone?		Obtain a headset if using the phone and keyboard	

3

Version: Date Approved:

Approved By: Review Before:

Item	Laptop	Yes/ No/ N/A	Suggested Actions	Comments/Actions Implemented
22	In the event of using a laptop computer for prolonged periods of time, do you use: A full sized external keyboard and mouse; Docking station with full sized monitor or a laptop stand		Obtain appropriate laptop accessories	

Item	"Hot Desking" (when applicable)	Yes/ No/ N/A	Suggested Actions	Comments/Actions Implemented
23	Provided time, support and supervision to make above adjustments.		Adjust workstation at each hot desk	

Manager to complete

Name:		Position:
Signature:		Date:
Comments	E.g. New ergonomic chair approvements. Formal ergonomic assessments.	red ent approved

Manager to maintain completed assessments.

4

Version: Date Approved:

Approved By: Review Before: